# LSL SERIES

## LED Stadium Light



| Project:   |  |
|------------|--|
| Туре:      |  |
| Catalog #: |  |

#### Overview

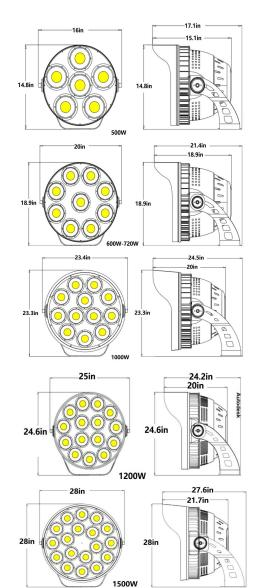
The FME LSL Series Stadium light is ideal for replacing 2000-5000W MH.

Watts: 500W - 1200W Lumens per Watt: 130 **Color Temperature:** 4000K / 5000K / 5700K Voltage: 90-277V / 200-480V Beam Angle: 15 / 23 / 38 / 45 / 60 **Dimmable:** YES Photocell: Call Factory DMX 512: Call Factory Mounting: Forward Throw / Slip Filter Housing: Pure 1070 Aluminum Alloy. Corrosion resistent to hydrochloric acid. Finish: Brown / Silver / Black / White Metal Halide Equal: 1000-4000W MH Life Hours: 50,000

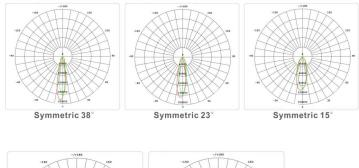


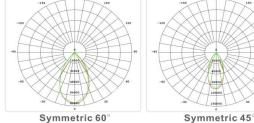


#### **Dimensions**



### **Photometrics**







#### **Ordering Information**

| Model                      | Color<br>Temperature |       | Distribution |     | Voltage |          | Photocell |               |
|----------------------------|----------------------|-------|--------------|-----|---------|----------|-----------|---------------|
| LSL50 <sup>1</sup>         | S                    | 4000k | 15           | 15° | ΗV      | 347-480V | Р         | Photocell     |
| LSL60 <sup>2</sup>         | L 1                  | 5000K | 23           | 23° | Blank   | 100-277V |           | receptacle    |
| LSL72 <sup>3</sup>         | c                    | 5700K | 38           | 38° |         |          | Blank     | No receptacle |
| LSL100 <sup>4</sup>        |                      |       | 45           | 45° |         |          |           |               |
| <b>LSL120</b> <sup>5</sup> |                      |       | 60           | 60° |         |          |           |               |
|                            |                      |       |              |     |         |          |           |               |

1 LSL50 = 500W / 70,000lm

<sub>2</sub> LSL60 = 600W / 84,000lm

<sub>3</sub> LSL72 = 720W / 100,800lm

4 LSL100 = 1000W / 140,000lm

<sub>5</sub> LSL120 = 1200W / 168,000lm